

# 48372331 HANSAOPTIMA - Bath and shower faucet with shower set

EAN: 4057304018190 static.hansa.com/48372331



This thermostat gives you a most comfortable and enjoyable shower experience every day. With focus on high performance while still have and eye on the aesthetics and details to secure an elegant installation.

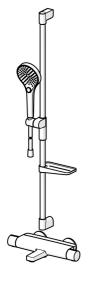
The handles are designed to be elegant while still providing a good grip for easy.

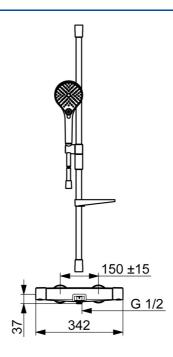
Our new developed magnectic shelf "MagShelf" completes the design while covering the connection to the wall. Elegant Handshower designed to fit in every bathroom.

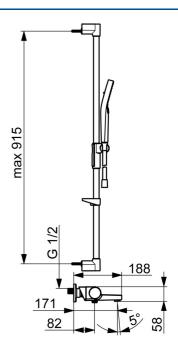
Our 3-spray handshower is easy to operate with a nice designed push button to easily change the water sprays. The hand shower slider is designed for an easy grib and easy adjustment in height with just one hand.

Elegant design and total enjoyment

- Bathtub & Shower
- Thermostatic
- Wall mounted
- Chrome
- · Fixed spout
- Standard aerator, Adjustable flow angle
- Temperature control handle, Flow control handle, Hot/Cold symbols, Easy-Grip surface, Eco feature for water flow
- Turn operated diverter, Integrated into flow control handle •
- Hand shower, MagShelf. Removable shelf with magnetic attachment, Adjustable shower rail bracket, Shower hose (1750 mm), Shower rail, Anti limescale technology (easy to clean), Soap dish, Twist guard for shower hose, Variable fixing points
- Normal Even and soft water stream, Massage Strong water stream due to rotatable spray nozzles, Rain - Even and strong water stream
- Safety stop against scalding at 38°C, The housing of the fittings conducts minimal heat
  - Ceramic head part for flow control, Thermostatic cartridge for automatic temperature control, Non-return valve(s), Litter filter(s)
  - Eccentric coupling(s), Cover plate(s), Silencer(s)
  - Flexible length / can be shortened, Anti-twist hose connector
  - 3 spray functions









# **Technical data**

Fl	low	prop	erties

 Eco-flow at 3 bar
 7.2 l/min

 Flow-rate at 3 bar
 13.2 l/min

 Pressure loss with flow (0.2 l/s)
 2.5 bar

## **Technical properties**

Hot water supply max. +65°C

Working pressure 1-10 bar

Connection size G3/4

Installation width CC150± 15 mm

Backflow prevention (EN1717) EB

Material Brass/Plastic

## Regulations

EN standard EN1111
Noise class I (ISO 3822)

### **Approvals and Declarations**

Declaration of conformity **DoC** 

